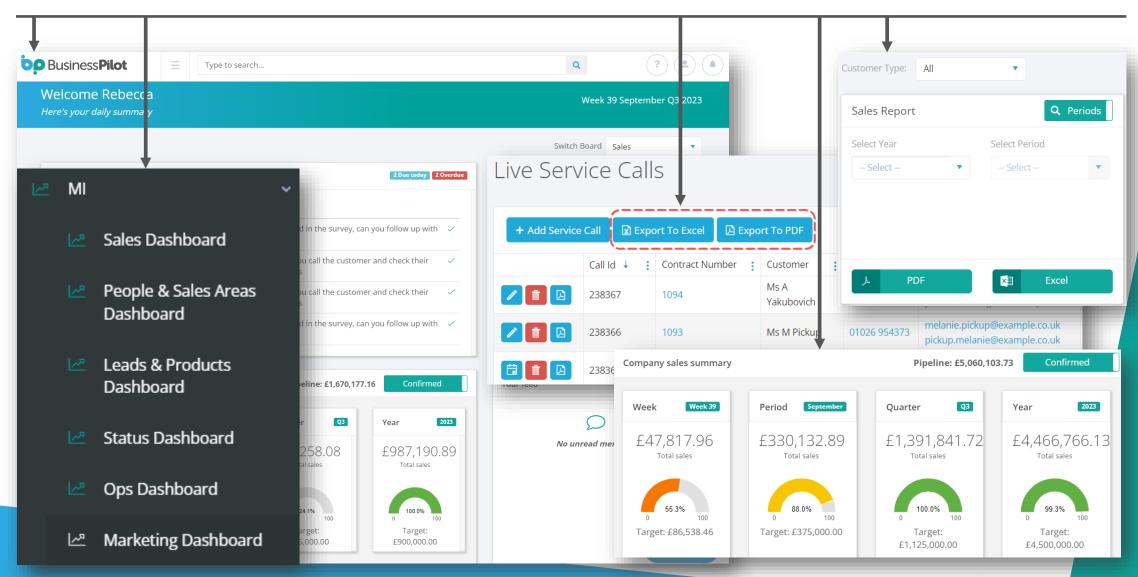
Next Level Reporting & Management Information

WHAT WE WILL COVER

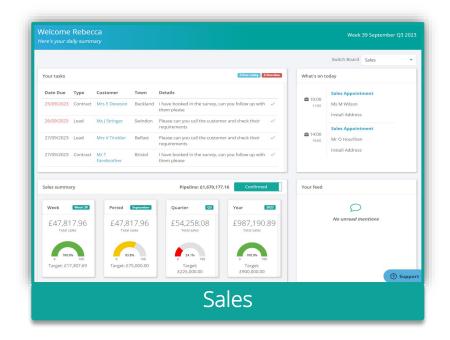
- Areas where you can access reports/MI
- Where data for the report comes from
 - ...and tips to create better reporting
- Use cases for your business

AREAS WHERE YOU CAN ACCESS REPORTS/MI



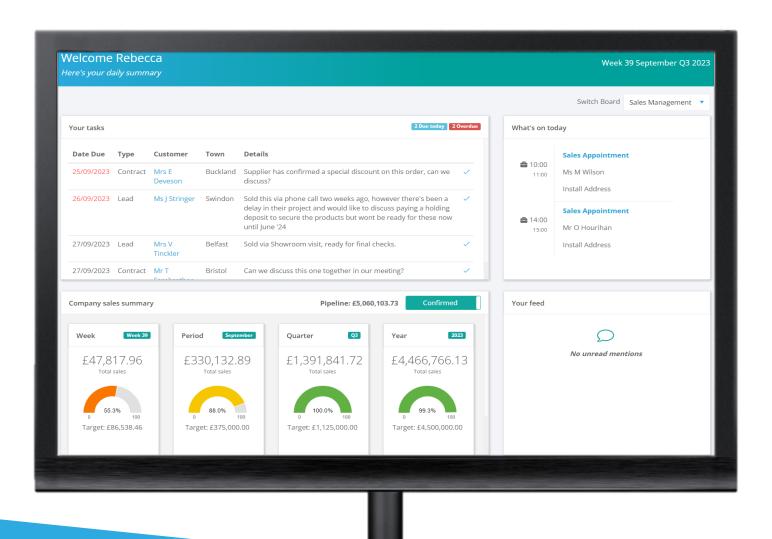
PERSONAL DASHBOARD - SALES





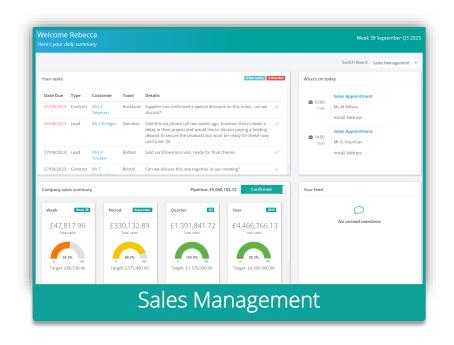


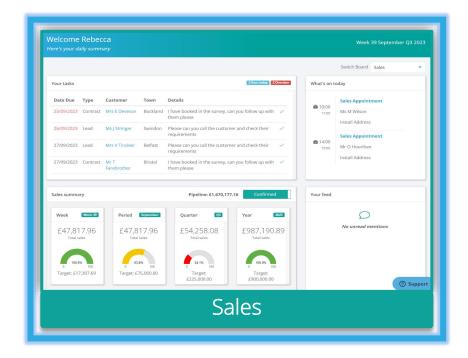
SALES MANAGEMENT DASHBOARD





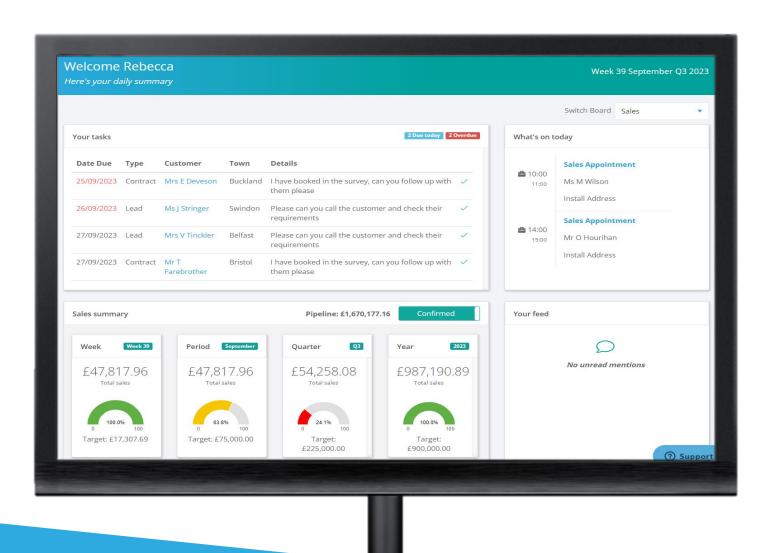
PERSONAL DASHBOARD - SALES





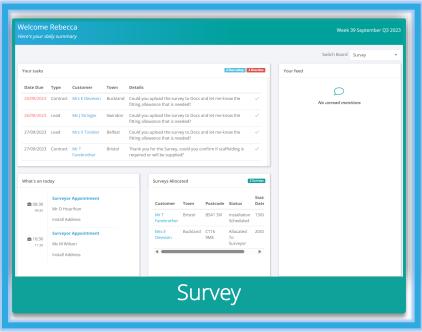


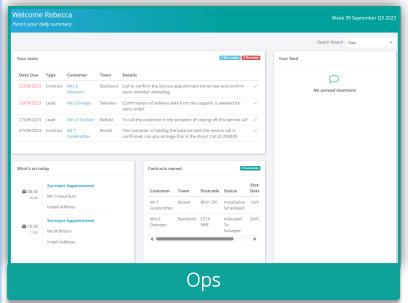
SALES DASHBOARD

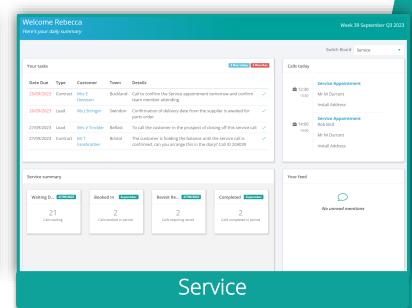




PERSONAL DASHBOARDS - OPERATIONS

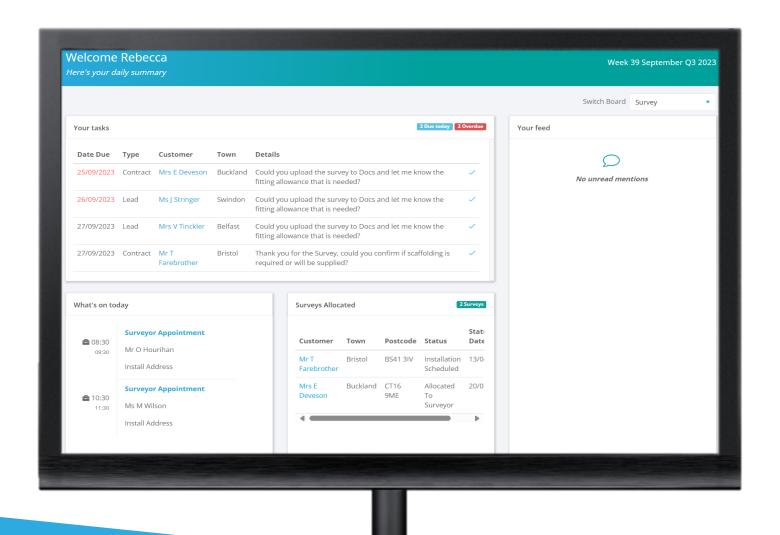






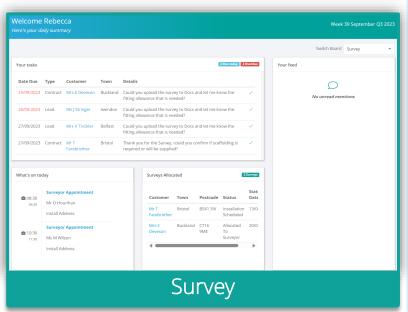


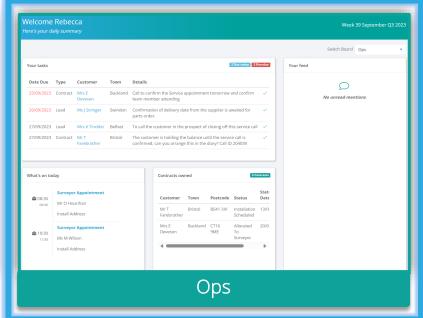
SURVEY DASHBOARD

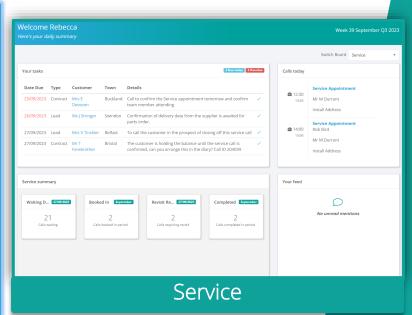




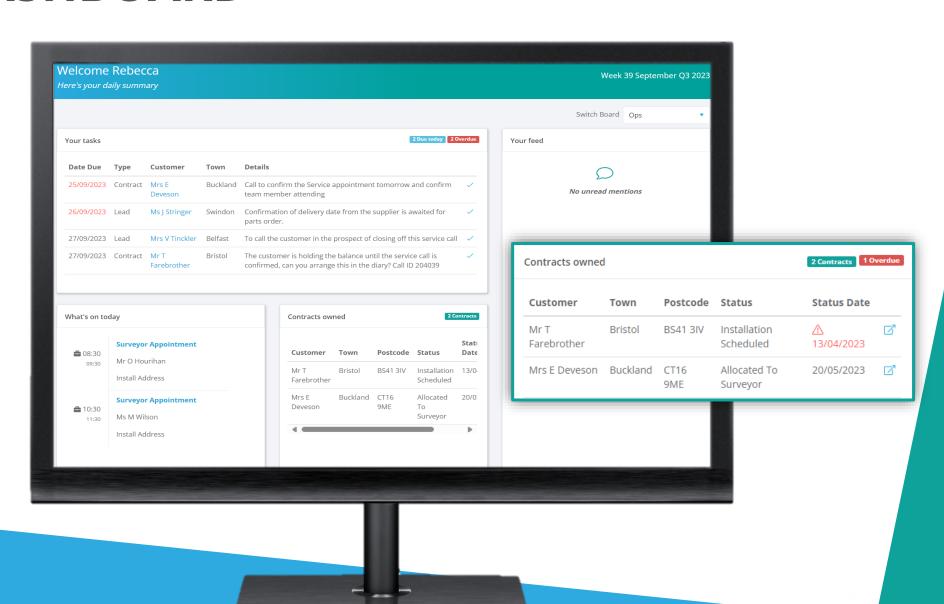
PERSONAL DASHBOARDS - OPERATIONS



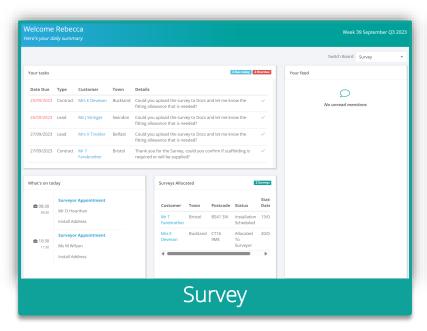


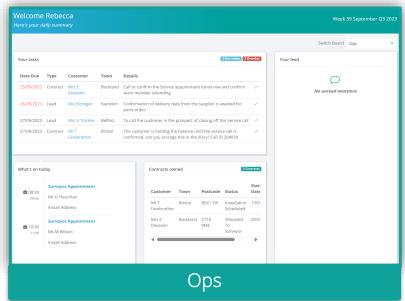


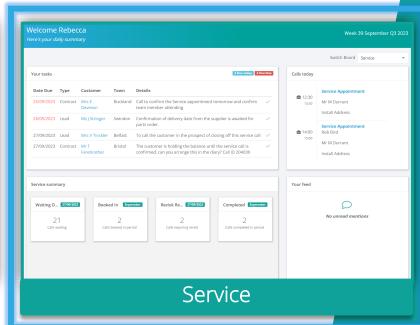
OPS DASHBOARD



PERSONAL DASHBOARDS - OPERATIONS

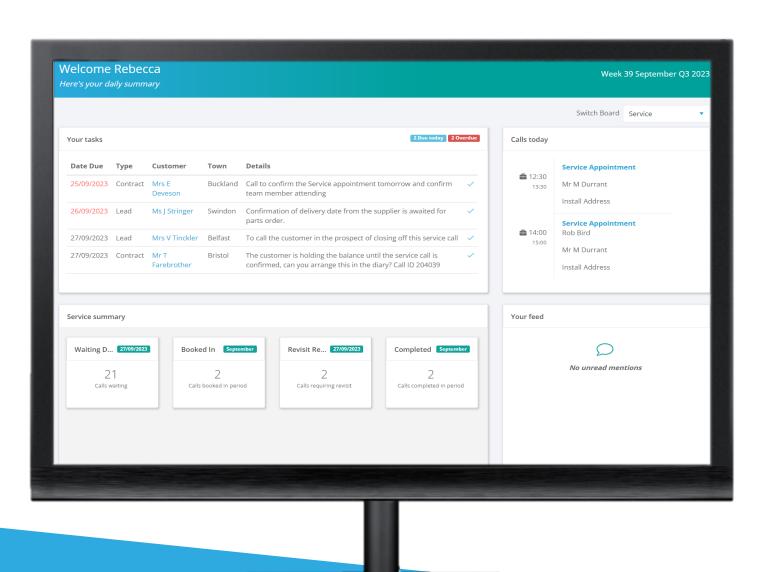








SERVICE DASHBOARD



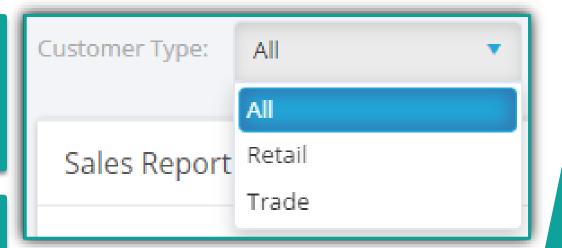


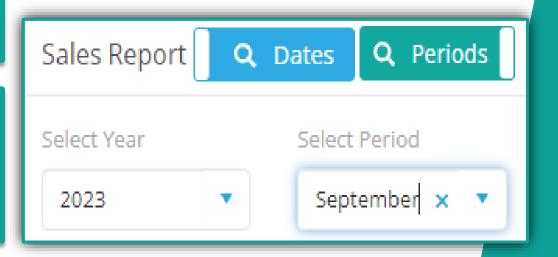
REPORTS

SALES REPORT

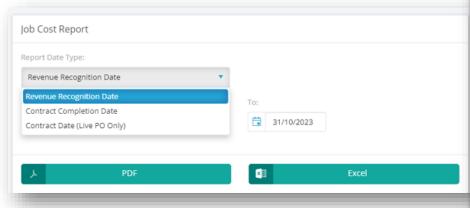
ORDERS ON HAND REPORT

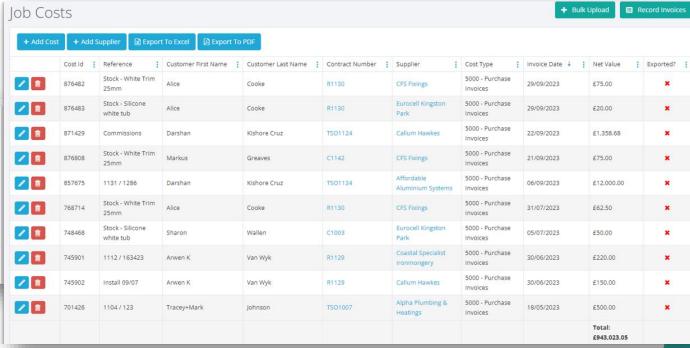
BALANCE OUTSTANDING REPORT





Job Cost Report

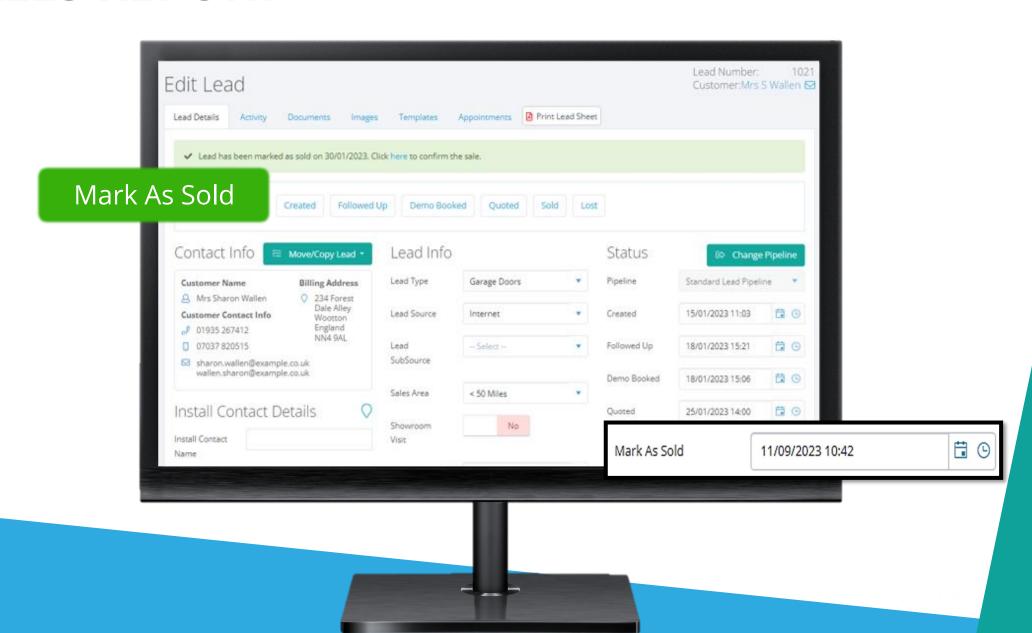


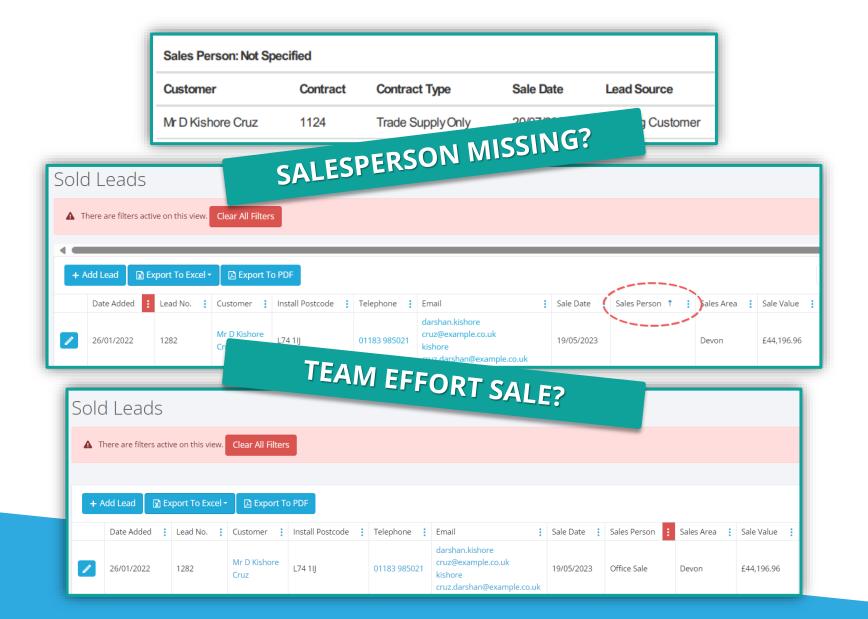


								Material	Survey				Consumable	Other		Job Profit (On	Job Profit %	Job Profit (On	Job Profit %	
Customer	Contract Contract Type	Sales Person	Sale Date	Completion Date	Net Value	Invoiced Net	Job Costs	Costs	Costs	Sales Costs	Fitting Costs	Remake Costs	Costs	Costs	Total Costs	Value)	(On Value)	Invoices)	(On Invoices)	Target Profit %
Mr G Rodriguez	338383 Supply and Install	Oscar Mccoy	20/07/2023	04/09/2023	481.97	481.96	198.56	192.78	0.00	48.20	12.05	0.00	0.00	0.00	253.03	149.51	31.02	149.50	31.02	30.00
Mr E Salinas	338385 Supply and Install	Emilia Grey	25/07/2023	04/09/2023	992.81	992.81	603.65	397.12	0.00	99.28	24.82	0.00	0.00	0.00	521.23	389.16	39.20	389.16	39.20	30.00
Miss S Wyatt	338395 Supply and Install	Dan Crumbs	20/07/2023	04/09/2023	4035.10	4035.10	2622.47	1614.04	0.00	403.51	100.88	0.00	0.00	0.00	2118.43	1412.63	35.01	1412.63	35.01	30.00
Mrs L Long	338396 Supply Only	Oscar Mccoy	14/06/2023	04/09/2023	1052.50	1052.50	866.37	421.00	0.00	105.25	26.31	0.00	0.00	0.00	552.56	186.13	17.68	186.13	17.68	30.00
Z Doherty	338133 Supply and Install	Emilia Grey	03/08/2023	04/09/2023	182.59	182.59	125.92	73.04	0.00	18.26	4.56	0.00	0.00	0.00	95.86	56.67	31.04	56.67	31.04	30.00
Mr V Hoffman	338135 Supply and Install	Ted Patrick	18/12/2020	04/09/2023	73999.81	73999.81	43972.34	29599.92	0.00	7399.98	1850.00	0.00	0.00	0.00	38849.90	30027.47	40.58	30027.47	40.58	40.00
Ms I Pham	338113 Supply and Install	Dan Crumbs	18/07/2023	04/09/2023	155.00	155.00	62.18	62.00	0.00	15.50	3.88	0.00	0.00	0.00	81.38	92.82	59.88	92.82	59.88	30.00
Mr Fry	338112 Supply and Install	Oscar Mccoy	29/06/2023	04/09/2023	417.94	417.94	450.97	167.18	0.00	41.79	10.45	0.00	0.00	0.00	219.42	-33.03	-7.90	-33.03	-7.90	30.00
G Pugh Ltd	338113 Commercial	Dan Crumbs	24/05/2021	04/09/2023	37336.03	37336.03	26851.91	14934.41	0.00	3733.60	933.40	0.00	0.00	0.00	19601.42	10484.12	28.08	10484.12	28.08	40.00
Ms M Henry	338131 Supply Only	Oscar Mccoy	05/05/2023	04/09/2023	3067.00	3067.00	1770.98	1226.80	0.00	306.70	76.68	0.00	0.00	0.00	1610.18	1296.02	42.26	1296.02	42.26	42.00
Miss C Haas	338133 Supply and Install	Oscar Mccoy	19/04/2023	06/09/2023	1680.00	1680.00	642.67	672.00	0.00	168.00	42.00	0.00	0.00	0.00	882.00	1037.33	61.75	1037.33	61.75	42.00
Mr L Strong	338136 Supply and Install	Emilia Grey	31/05/2023	06/09/2023	2348.33	2348.34	1076.35	939.34	0.00	234.83	58.71	0.00	0.00	0.00	1232.88	1271.98	54.17	1271.99	54.17	42.00
Ms N Vance	338138 Supply and Install	Dan Crumbs	31/07/2023	06/09/2023	1694.00	1694.00	733.24	677.60	0.00	169.40	42.35	0.00	0.00	0.00	889.35	960.76	56.72	960.76	56.72	44.00

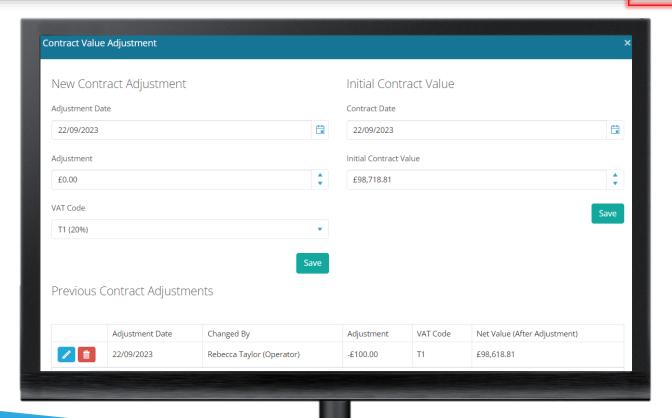
This report examines leads that have been converted into contracts, rather than looking at the Contract value, the report looks at the Sold value based on the Contract date.

		Perfor	mance Eval	uation		Conversion	Timescale			Upsell Op	portunity
						\Box	\Box				
			·				·			Net Value	Net Value
Customer	Contract	Contract Type	Sales Person	Lead Source	Lead Sub Source	Sale Date	Lead Date	Demo Date	Survey Date	(Lead)	(Contract)
Mr G Rodriguez	338383	Supply and Install	Oscar Mccoy	Internet	Website	10/08/2023	01/08/2023		18/08/2023	46500.00	46500.00
Mr E Salinas	338385	Supply and Install	Emilia Grey	Recommendation	Architect	11/08/2023	04/07/2023	10/07/2023	31/08/2023	82000.00	82000.0
Miss S Wyatt	338395	Supply and Install	Dan Crumbs	Recommendation	Customer	22/08/2023	25/07/2023	19/08/2023	30/08/2023	32000.00	32000.00
Mrs L Long	338396	Supply Only	Oscar Mccoy	Recommendation	Builder	22/08/2023	22/08/2023			31305.69	31305.69
Z Doherty	338133	Supply and Install	Emilia Grey	Exhibition	London	22/08/2023	02/08/2023		23/08/2023	21675.00	21675.0
Mr V Hoffman	338135	Supply and Install	Ted Patrick	Print Advertising	Roundabout	25/08/2023	13/06/2023	23/08/2023	29/08/2023	49611.88	49611.8
Ms I Pham	338113	Supply and Install	Dan Crumbs	Existing Customer	Return Business	31/08/2023	17/07/2023		07/09/2023	93122.00	93122.00
Mr Fry	338112	Supply and Install	Oscar Mccoy	Advertising	Brand Awareness	31/08/2023	31/07/2023		27/09/2023	21750.00	21750.00
G Pugh Ltd	338113	Commercial	Dan Crumbs	Recommendation	Architect	31/08/2023	20/04/2023	13/07/2023		270000.00	270000.00
Ms M Henry	338131	Supply Only	Oscar Mccoy	Existing Customer	Return Business	13/09/2023	12/09/2023			34057.00	36557.00
Miss C Haas	338133	Supply and Install	Oscar Mccoy	Internet	Website	13/09/2023	18/08/2023		11/10/2023	22350.00	22350.00
Mr L Strong	338136	Supply and Install	Emilia Grey	Internet	Website	14/09/2023	23/06/2023	18/08/2023		71487.50	71487.50
Ms N Vance	338138	Supply and Install	Dan Crumbs	Internet	Website	19/09/2023	18/07/2023	19/07/2023	12/10/2023	40112.00	40112.00
								1			
				Marketing	g Analysis		De	emo Convers	sion		





C	ustomer	Contract	Contract Type	Sales Person	Lead Source	Lead Sub Source	Sale Date	Lead Date	Demo Date	Survey Date	Net Value (Lead)	Net Value (Contract)
N	/Ir M Greaves	C1142	Commercial	Rebecca Taylor	Supplier Referral	Internorn	22/09/2023	18/03/2022			0.00	-100.00
N	Ir M Greaves	C1142	Commercial	Rebecca Taylor	Supplier Referral	Internorn	22/09/2023	18/03/2022			98618.81	98718.81



RELEASED 20TH SEPTEMBER 2023

NEW FEATURE

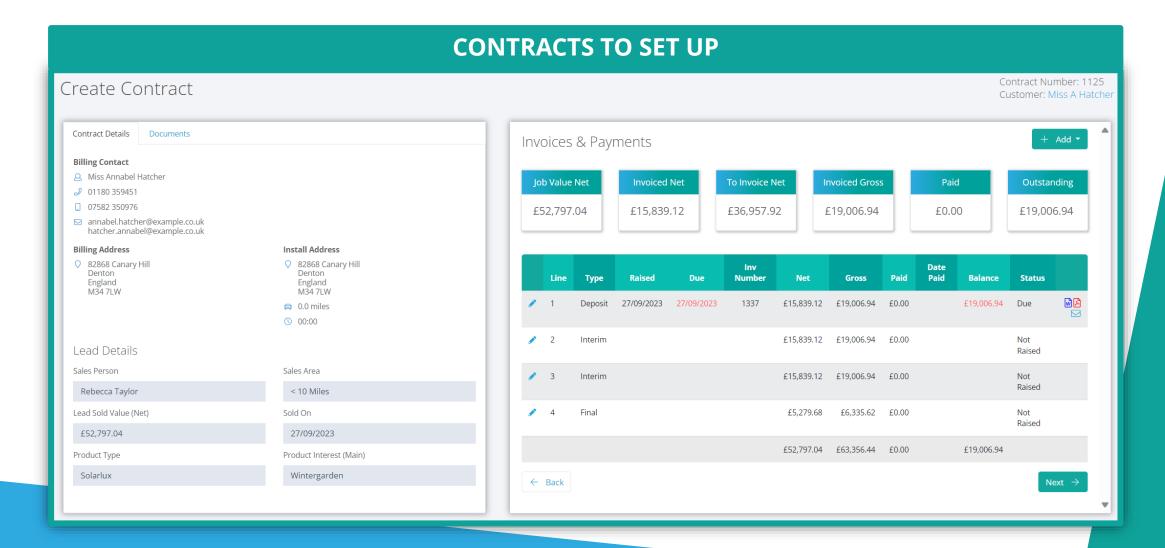


ORDERS ON HAND REPORT

You can view the overall contract value of your LIVE contracts minus any raised invoices, i.e., the balance left to invoice.

Customer	Contract	Contract Type	Sales Person	Sale Date	Install Date	Net Value	Gross Value	Invoiced Net	Invoiced Gross	Paid	Balance To Invoice Net
Mr G Rodriguez	338383	Supply and Install	Oscar Mccoy	02/06/2023	02/10/2023	17600.00	17600.00	16720.00	16720.00	16720.00	880.00
Mr E Salinas	338385	Supply and Install	Emilia Grey	09/06/2023	21/09/2023	12500.00	15000.00	11875.00	14250.00	14250.00	625.00
Miss S Wyatt	338395	Supply and Install	Dan Crumbs	09/06/2023	02/10/2023	4652.00	5582.40	2326.00	2791.20	2791.20	2326.00
Mrs L Long	338396	Supply Only	Oscar Mccoy	12/06/2023		3758.33	4510.00	1879.17	2255.00	2255.00	1879.16
Z Doherty	338133	Supply and Install	Emilia Grey	15/06/2023	08/11/2023	16000.00	19200.00	8000.00	9600.00	9600.00	8000.00
Mr V Hoffman	338135	Supply and Install	Ted Patrick	19/06/2023	10/10/2023	12500.00	12500.00	6250.00	6250.00	6250.00	6250.00
Ms I Pham	338113	Supply and Install	Dan Crumbs	20/06/2023	16/11/2023	23932.33	28718.80	11666.67	14000.00	14000.00	12265.66
Mr Fry	338112	Supply and Install	Oscar Mccoy	20/06/2023	09/10/2023	46396.00	55675.20	44202.20	53042.64	53042.64	2193.80
G Pugh Ltd	338113	Commercial	Dan Crumbs	20/06/2023	14/11/2023	14818.00	17781.60	7409.00	8890.80	8890.80	7409.00
Ms M Henry	338131	Supply Only	Oscar Mccoy	20/06/2023	03/10/2023	2650.00	3180.00	1325.00	1590.00	1590.00	1325.00
Miss C Haas	338133	Supply and Install	Oscar Mccoy	20/06/2023	01/11/2023	41666.67	50000.00	20833.33	25000.00	25000.00	20833.34
Mr L Strong	338136	Supply and Install	Emilia Grey	22/06/2023	27/11/2023	32600.00	39120.00	16300.00	19560.00	19560.00	16300.00
Ms N Vance	338138	Supply and Install	Dan Crumbs	23/06/2023	14/12/2023	32663.32	39195.98	18719.16	22462.99	22462.99	13944.16
		1		1	1	1	1				1
		Type of Business		Turna	round	Pipe	eline				Forecast

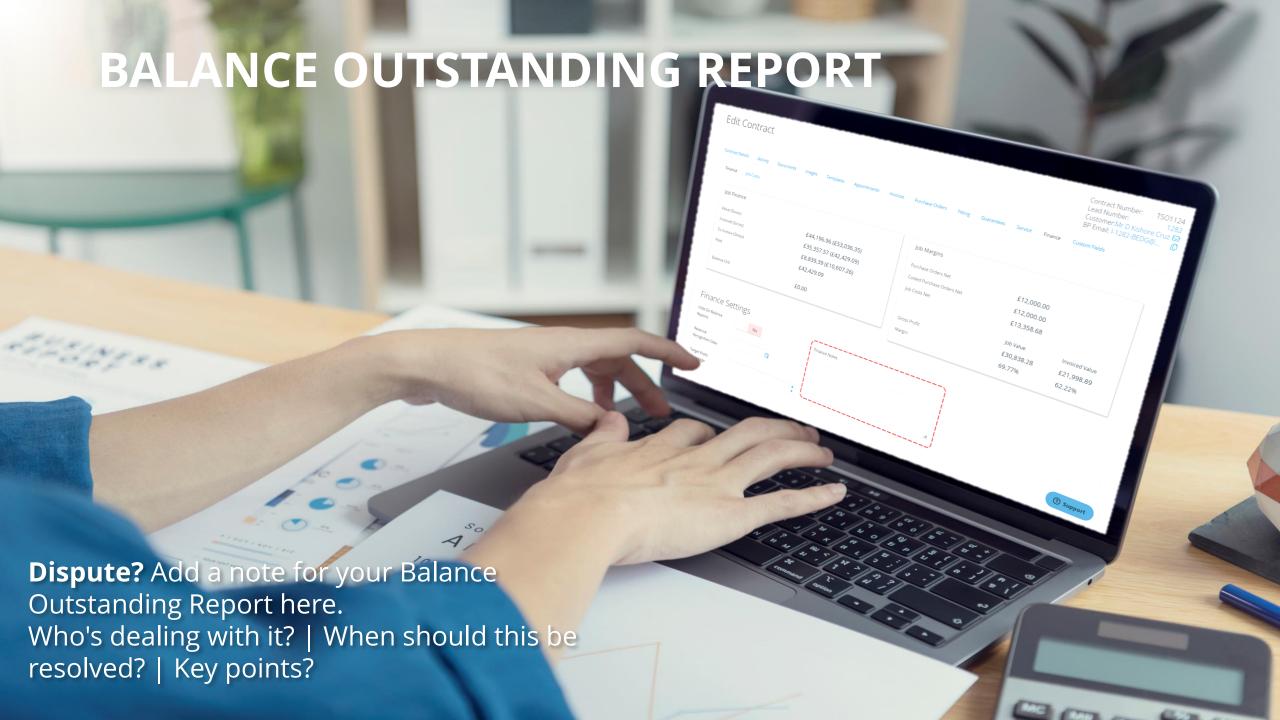
ORDERS ON HAND REPORT



BALANCE OUTSTANDING REPORT

This report will show the total value, per contract, of all overdue invoices within Business Pilot, based on the date range and invoice type chosen for the report.

Customer	Contract Contract Type	Sales Person	Sale Date	Last Install Date	Use Walue	Graza Value	Total Invoiced Net	Total Invoiced Gross	Total CIS	Total Daid	Payment Total Salance Method	Contract Status	Contract Status Date	Finance Notes	First Install Date
Mr G Rodriguez	Marian Company and Company of the Co	Oscar Mccoy	23/03/2023	03/08/2023	STATE OF THE PERSON NAMED IN	17100.00	ASSESSMENT OF THE OWNER, THE OWNE	Contract of the last of the la	0.00	16696.00	404.00 Cash	Awaiting Service Call	07/08/2023	- CONTRACTOR CONTRACTO	01/08/202
Mr E Salinas		Emilia Grey	27/03/2023	28/07/2023	56725.00	The state of the s	56725.00	-	0.00	64410.00	3660.00 Cash	Installation Scheduled	21/07/2023		17/07/20
Miss S Wyatt	338395 Supply and Install	Dan Crumbs	31/03/2023	27/09/2023	4900.00	5880.00	4655.00	THE PROPERTY OF THE PARTY OF TH	0.00	2940.00	2646.00 Cash	Installation Scheduled	05/06/2023		27/09/20
Mrs L Long	338396 Supply Only	Oscar Mccoy	21/04/2023	08/08/2023	20700.00	24840.00	20700.00		0.00	23598.00	1242.00 Cash	Service Call Booked	25/08/2023		04/08/20
Z Doherty	338133 Supply and Install	Emilia Grey	28/04/2023	23/09/2023	49166.66	58999.99	49288.08	THE PERSON NAMED IN	0.00	56195.70	2950.00 Cash	Installation Scheduled	07/08/2023		19/09/20
Mr V Hoffman	338135 Supply and Install	Ted Patrick	05/05/2023	10/07/2023	4700.00	4700.00	4700.00	4700.00	0.00	4465.00	235.00 Cash	Debt Outstanding	29/08/2023	PAYMENT DUE 4TH OCT	10/07/20
Ms I Pham	338113 Supply and Install	Dan Crumbs	17/05/2023	20/09/2023	5000.00	6000.00	5000.00	6000.00	0.00	5700.00	300.00 Cash	Installation Scheduled	21/09/2023		20/09/20
Mr Fry	338112 Supply and Install	Oscar Mccoy	31/05/2023	30/08/2023	18791.67	22550.00	18791.66	22550.00	0.00	21422.50	1127.50 Cash	Installation Scheduled	29/08/2023		25/08/20
G Pugh Ltd	338113 Commercial	Dan Crumbs	31/05/2023	01/09/2023	24958.33	29950.00	24958.34	29950.00	0.00	28452.50	1497.50 Cash	Installation Scheduled	18/08/2023		24/08/20
Ms M Henry	338131 Supply Only	Oscar Mccoy	09/06/2023	28/09/2023	12500.00	15000.00	12500.00	15000.00	0.00	14250.00	750.00 Cash	Provisionally Booked	07/08/2023		21/09/20
Miss C Haas	338133 Supply and Install	Oscar Mccoy	15/06/2023	14/09/2023	9400.00	11280.00	9400.00	11280.00	0.00	10716.00	564.00 Cash	Registered with FENSA	19/09/2023		14/09/20
Mr L Strong	338136 Supply and Install	Emilia Grey	29/06/2023	19/09/2023	4362.00	5234.40	4362.00	5234.40	0.00	4980.18	254.22 Cash	Debt Outstanding	20/09/2023		18/09/20
Ms N Vance	338138 Supply and Install	Dan Crumbs	29/06/2023	14/11/2023	214222.00	214222.00	106182.00	106182.00	0.00	100000.00	6182.00 Cash	Provisionally Booked	01/08/2023		24/10/20
	•		A	A								A		A	



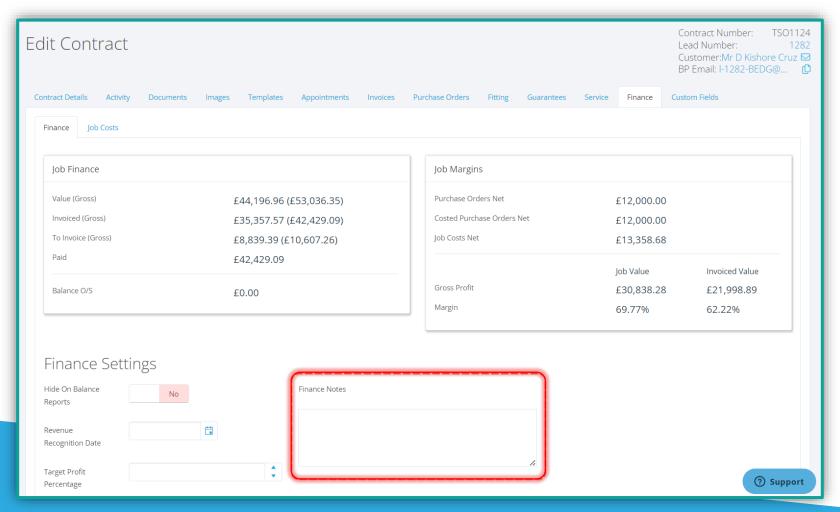
BALANCE OUTSTANDING REPORT

This report will show the total value, per contract, of all overdue invoices within Business Pilot, based on the date range and invoice type chosen for the report.

Customer	Contract Contract Type	Sales Person	Sale Date	Last Install Date	Vet Value	Gross Value	Total Invoiced Net	Total Invoiced Gross	Total CIS	Total Paid	Payment Total Salance Method	Contract Status	Contract Status Date	Finance Notes	First Install Date
Mr G Rodriguez	Marian Company and Company of the Co	Oscar Mccoy	23/03/2023	THE RESERVE OF THE PERSON NAMED IN	14250.00	17100.00	14250.00	Contract of the last of the la	0.00	16696.00	404.00 Cash	Awaiting Service Call	07/08/2023	and the second s	01/08/202
Mr E Salinas		Emilia Grey	27/03/2023	28/07/2023	56725.00	68070.00	56725.00	-	0.00	64410.00	3660.00 Cash	Installation Scheduled	21/07/2023		17/07/202
Miss S Wyatt	338395 Supply and Install	Dan Crumbs	31/03/2023	27/09/2023	4900.00	5880.00	4655.00	-	0.00	2940.00	2646.00 Cash	Installation Scheduled	05/06/2023		27/09/202
Mrs L Long	338396 Supply Only	Oscar Mccoy	21/04/2023	08/08/2023	20700.00	24840.00	20700.00	24840.00	0.00	23598.00	1242.00 Cash	Service Call Booked	25/08/2023		04/08/202
Z Doherty	338133 Supply and Install	Emilia Grey	28/04/2023	23/09/2023	49166.66	58999.99	49288.08	59145.70	0.00	56195.70	2950.00 Cash	Installation Scheduled	07/08/2023		19/09/202
Mr V Hoffman	338135 Supply and Install	Ted Patrick	05/05/2023	10/07/2023	4700.00	4700.00	4700.00	4700.00	0.00	4465.00	235.00 Cash	Debt Outstanding	29/08/2023	PAYMENT DUE 4TH OCT	10/07/202
Ms I Pham	338113 Supply and Install	Dan Crumbs	17/05/2023	20/09/2023	5000.00	6000.00	5000.00	6000.00	0.00	5700.00	300.00 Cash	Installation Scheduled	21/09/2023		20/09/202
Mr Fry	338112 Supply and Install	Oscar Mccoy	31/05/2023	30/08/2023	18791.67	22550.00	18791.66	22550.00	0.00	21422.50	1127.50 Cash	Installation Scheduled	29/08/2023		25/08/202
G Pugh Ltd	338113 Commercial	Dan Crumbs	31/05/2023	01/09/2023	24958.33	29950.00	24958.34	29950.00	0.00	28452.50	1497.50 Cash	Installation Scheduled	18/08/2023		24/08/202
Ms M Henry	338131 Supply Only	Oscar Mccoy	09/06/2023	28/09/2023	12500.00	15000.00	12500.00	15000.00	0.00	14250.00	750.00 Cash	Provisionally Booked	07/08/2023		21/09/202
Miss C Haas	338133 Supply and Install	Oscar Mccoy	15/06/2023	14/09/2023	9400.00	11280.00	9400.00	11280.00	0.00	10716.00	564.00 Cash	Registered with FENSA	19/09/2023		14/09/202
Mr L Strong	338136 Supply and Install	Emilia Grey	29/06/2023	19/09/2023	4362.00	5234.40	4362.00	5234.40	0.00	4980.18	254.22 Cash	Debt Outstanding	20/09/2023		18/09/202
Ms N Vance	338138 Supply and Install	Dan Crumbs	29/06/2023	14/11/2023	214222.00	214222.00	106182.00	106182.00	0.00	100000.00	6182.00 Cash	Provisionally Booked	01/08/2023		24/10/202
	1		1	1								1		1	

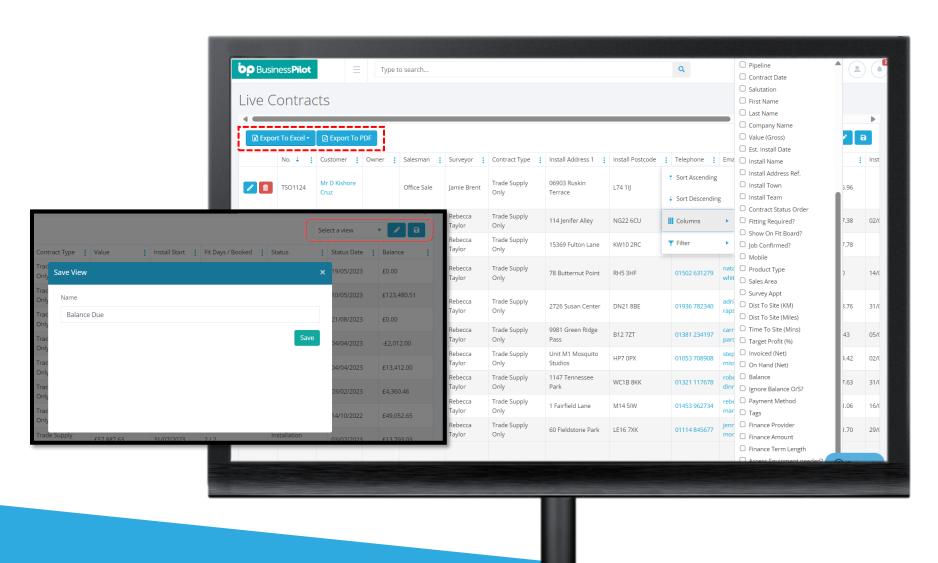
BALANCE OUTSTANDING REPORT

Dispute? Add a note for your Balance Outstanding Report here. Who's dealing with it? | When should this be resolved? | Key points?





CREATE YOUR OWN REPORTS!

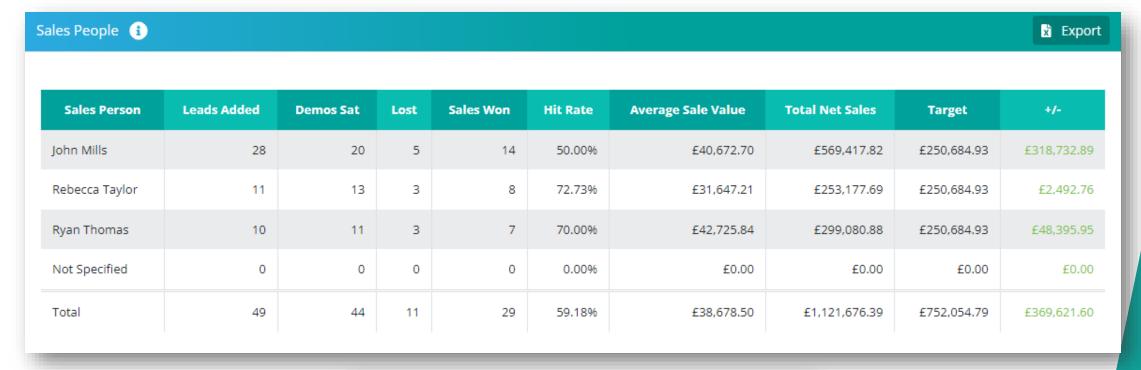


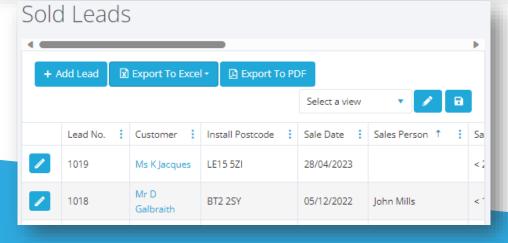
CUSTOM REPORTS

Let's see what our "Export to Excel" feature offers on the service call page



MI SALES DASHBOARD

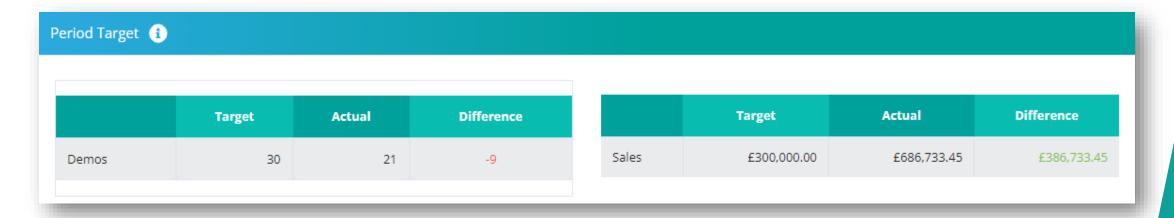




MI SALES DASHBOARD

es Areas 🚺									⊠ Exp
Sales Area	Leads Added	Demos Sat	Lost	Sales Won	Hit Rate	Average Sale Value	Total Net Sales	Target	+/-
< 10 Miles	3	2	1	1	33.33%	£52,797.04	£52,797.04	£0.00	£52,797.
< 20 Miles	5	3	0	1	20.00%	£82,604.86	£82,604.86	£0.00	£82,604.
30 Miles	2	7	1	2	100.00%	£43,811.49	£87,622.97	£0.00	£87,622.
50 Miles	1	4	0	4	400.00%	£53,410.75	£213,642.99	£0.00	£213,642.
60 + Miles	3	5	2	6	200.00%	£41,677.60	£250,065.59	£0.00	£250,065.
Not Specified	0	0	0	0	0.00%	£0.00	£0.00	£0.00	£0.
rotal .	14	21	4	14	100.00%	£49,052.39	£686,733.45	£0.00	£686,733.

MI SALES DASHBOARD

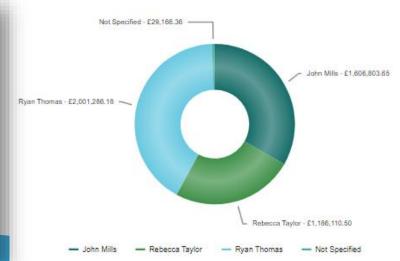




MI PEOPLE & SALES AREA DASHBOARD

		Leads	Added	Demo	s Sat		Sales Won		Los	it	Pipe	line
	Person	No.	Value	No.	Value	No.	Value	Hit Rate	No.	Value	No.	Value
+	John Mills	80	£3,905,159.44	62	£2,902,376.17	35	£1,606,803.65	43.75%	12	£640,276.43	40	£2,041,756.9
+	Rebecca Taylor	51	£2,224,112.02	48	£2,204,592.68	28	£1,186,110.50	54.90%	9	£242,595.30	34	£1,724,177.
+	Ryan Thomas	77	£3,552,832.23	73	£3,562,318.29	45	£2,001,286.18	58.44%	10	£534,684.27	31	£1,348,170.
+	Not Specified	1	£29,166.36	1	£29,166.36	1	£29,166.36	100.00%	0	£0.00	0	£0.
Combined	209	£9,711,270.05	184	£8,698,453.50	109	£4,823,366.69	52.15%	31	£1,417,556.00	105	£5,114,103.73	

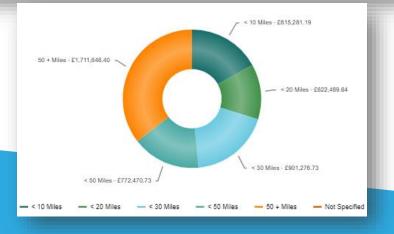
		Leads	Added	Dem	os Sat		Sales Won		Lo	st	Pipe	line
	Person	No.	Value	No.	Value	No.	Value	Hit Rate	No.	Value	No.	Value
-	John Mills	80	£3,905,159.44	62	£2,902,376.17	35	£1,606,803.65	43.75%	12	£640,276.43	40	£2,041,756.51
	Advertising	16	£834,046.14	15	£717,858.62	5	£261,282.95	31.25%	2	£96,039.23	8	£402,282.87
	Direct Mail	15	£683,735.31	12	£548,840.08	6	£274,453.37	40.00%	3	£128,044.18	9	£475,898.91
	Existing Customer	17	£990,810.47	11	£619,781.57	7	£367,533.30	41.18%	3	£223,081.91	10	£518,609.41
	Internet	13	£544,451.92	12	£473,921.08	7	£308,325.71	53.85%	2	£90,650.03	4	£145,476.18
	Recommendation	13	£601,874.05	10	£424,670.78	7	£320,126.84	53.85%	1	£9,239.44	6	£363,758.51
	Showroom	6	£250,241.55	5	£217,562.24	3	£75,081.48	50.00%	1	£93,221.64	3	£135,730.63
	Not Specified	0	£0.00	0	£0.00	0	£0.00	0.00%	0	£0.00	0	£0.00



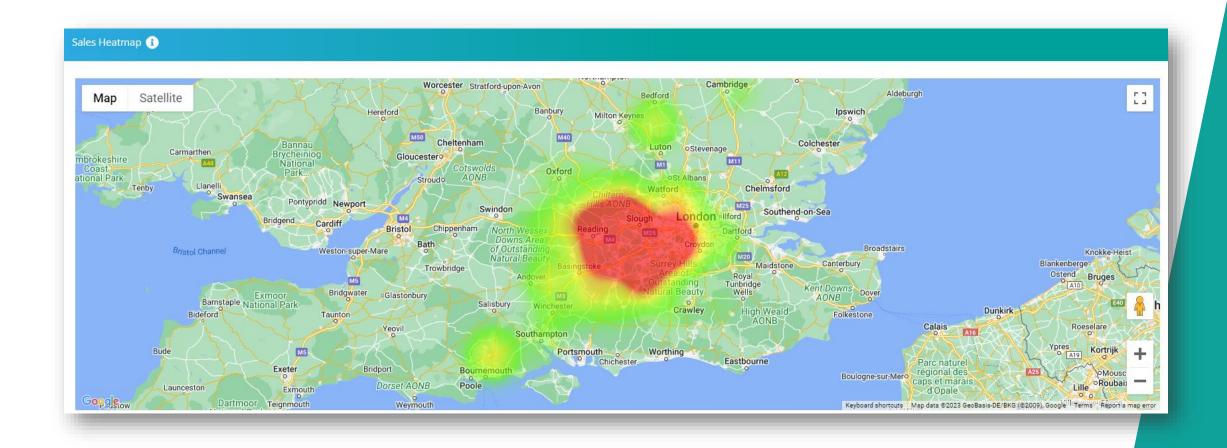
MI PEOPLE & SALES AREA DASHBOARD

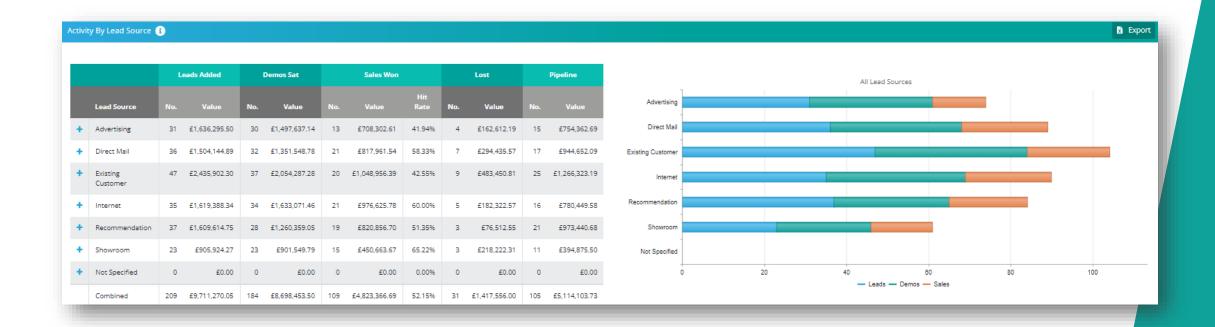
Activity By Sales Areas 🚯

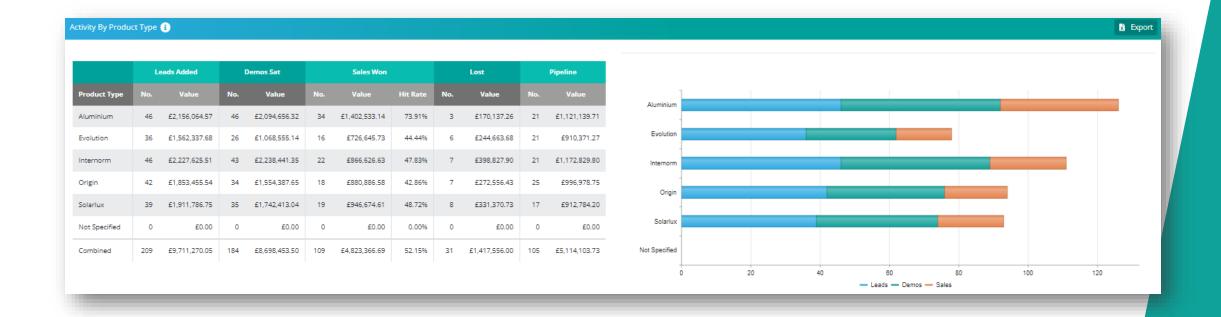
	Lea	ds Added	D	emos Sat		Sales Won			Lost		Pipeline
Area	No.	Value	No.	Value	No.	Value	Hit Rate	No.	Value	No.	Value
< 10 Miles	43	£1,668,312.01	35	£1,446,104.21	21	£815,281.19	48.84%	10	£346,557.25	18	£834,891.10
< 20 Miles	34	£1,539,374.43	25	£1,031,279.65	16	£622,489.64	47.06%	3	£124,283.89	26	£1,355,624.06
< 30 Miles	36	£1,645,491.16	37	£1,888,760.96	19	£901,276.73	52.78%	5	£221,288.70	17	£668,773.01
< 50 Miles	48	£2,319,964.82	45	£1,985,198.61	20	£772,470.73	41.67%	8	£424,579.65	23	£1,192,963.31
50 + Miles	48	£2,538,127.63	42	£2,347,110.07	33	£1,711,848.40	68.75%	5	£300,846.51	21	£1,061,852.25
Not Specified	0	£0.00	0	£0.00	0	£0.00	0.00%	0	£0.00	0	£0.00
Combined	209	£9,711,270.05	184	£8,698,453.50	109	£4,823,366.69	52.15%	31	£1,417,556.00	105	£5,114,103.73

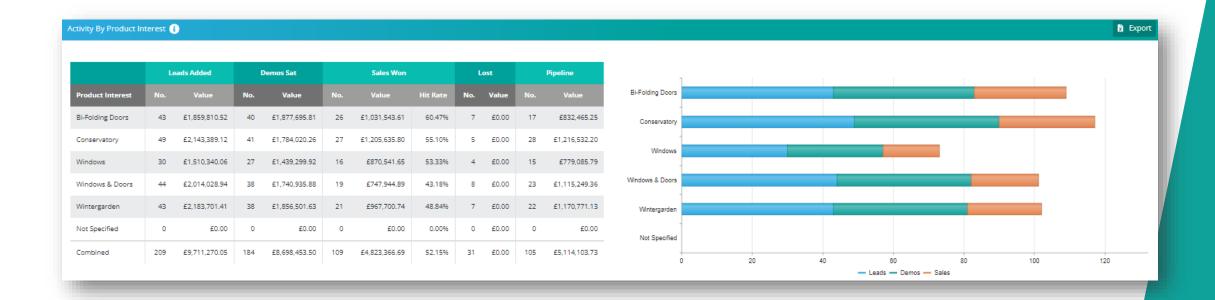


MI PEOPLE & SALES AREA DASHBOARD



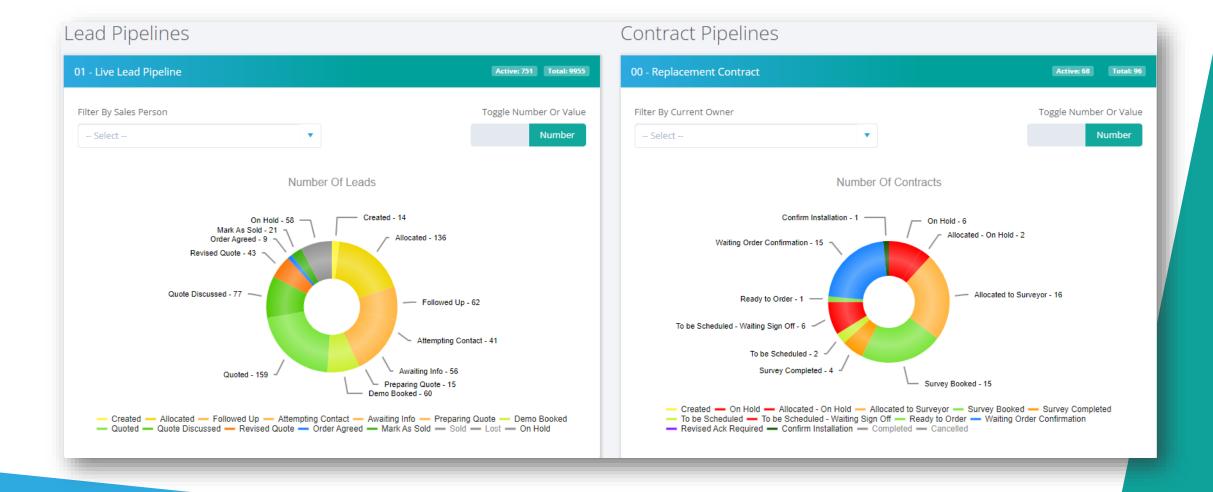




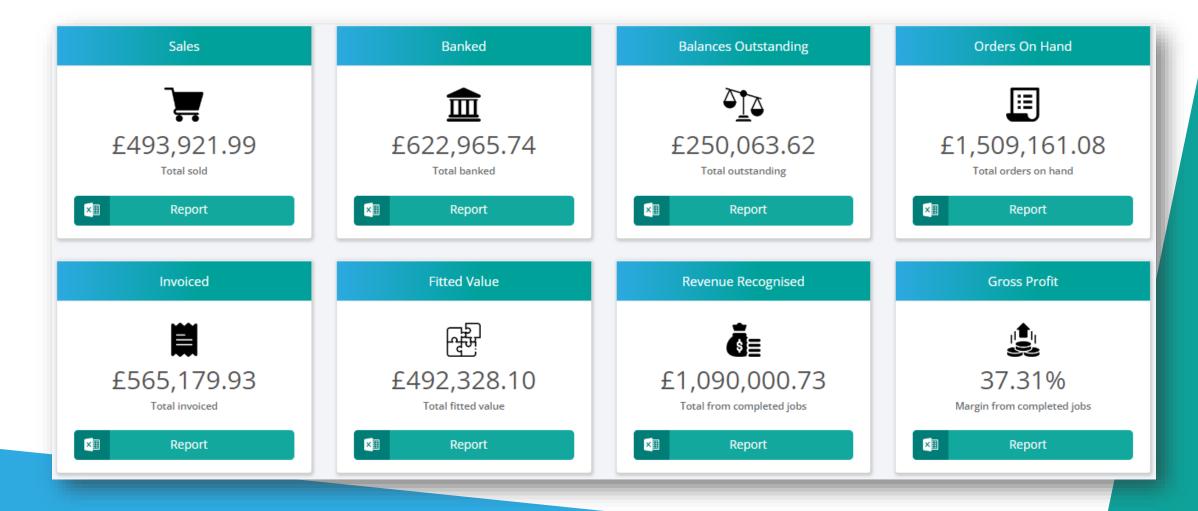


ipeline By Lead Source 🚯								№ Ехр
	< 30 Days		<	90 Days		> 90 Days		All
Lead Source	No.	Value	No.	Value	No.	Value	No.	Value
Advertising	3	£174,065.49	2	£120,483.51	10	£459,813.69	15	£754,362.6
Direct Mail	3	£87,957.41	5	£279,370.63	9	£577,324.05	17	£944,652.0
Existing Customer	3	£186,148.38	4	£145,669.88	18	£934,504.93	25	£1,266,323.
Internet	2	£100,243.69	2	£76,491.72	12	£603,714.17	16	£780,449.
Recommendation	3	£186,472.96	6	£259,136.84	12	£527,830.88	21	£973,440.4
Showroom	0	£0.00	2	£53,369.19	9	£341,506.31	11	£394,875.
Not Specified	0	£0.00	0	£0.00	0	£0.00	0	£0.
Combined	14	£734,887.93	21	£934,521.77	70	£3,444,694.03	105	£5,114,103.

MI STATUS DASHBOARD



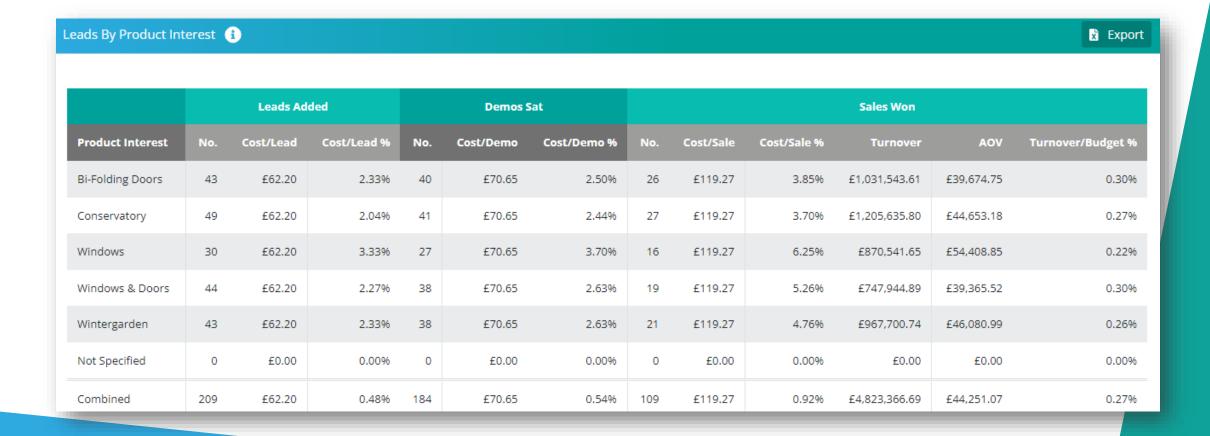
MI OPS DASHBOARD



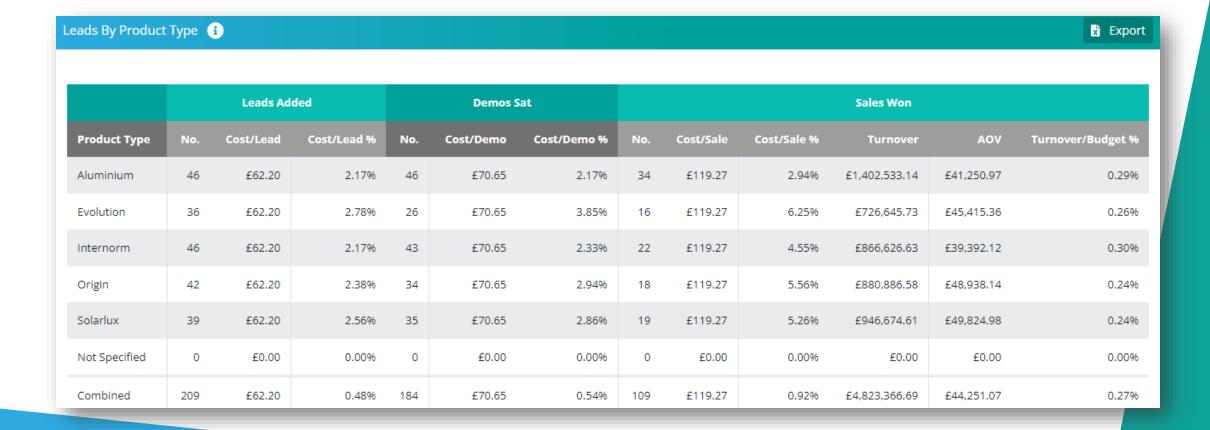
MI MARKETING DASHBOARD

Leads By Lead Source (i) x Export ▼ **Leads Added Demos Sat Sales Won** Cost/Lead Cost/Demo Cost/Sale Turnover/Budget Lead Source Cost/Lead Cost/Demo Cost/Sale Turnover AOV Advertising £10,000,00 £322.58 3.23% 30 £333.33 3.33% 13 £769.23 7.69% £708,302,61 £54,484,82 1.41% 2.78% £38,950.55 £300.00 36 £8.33 32 £9.38 3.12% 21 £14.29 Direct Mail 4.76% £817,961.54 0.04% 47 Existing £0.00 £0.00 0.00% 37 £0.00 0.00% 20 £0.00 0.00% £1,048,956,39 £52,447,82 0.00% Customer Internet £1,500.00 35 £42.86 2.86% 34 £44.12 2.94% 21 £71.43 4.76% £976,625.78 £46,505.99 0.15% Recommendation £0.00 37 £0.00 28 0.00% 19 0.00% £0.00 £0.00 0.00% £820,856,70 £43,202,98 0.00% Showroom £1,200.00 23 £52.17 4.35% 23 £52.17 4.35% 15 £80.00 £30,044.24 0.27% 6.67% £450,663.67 Not Specified £0.00 £0.00 0 £0.00 0.00% 0 £0.00 0.00% 0 £0.00 0.00% £0.00 0.00% Combined £13,000,00 209 £62.20 0.48% 184 £119,27 0.92% 109 £0.00 0.00% £4,823,366,69 £44,251,07 0.27%

MI MARKETING DASHBOARD



MI MARKETING DASHBOARD



SUMMARY

A range of ways to get data

The key is the quality of the input

• You only get benefit, when you use the reports to take action in your business